
D80 Series

Dry or Liquid Filled • Stainless Steel Case



The Trerice **D80 Series** Industrial Gauge is designed for rugged performance requirements at an economical cost. This liquid filled gauge is furnished with a stainless steel case and crimped ring. Wetted parts are either bronze tube with Lead-Free (PBF) brass socket or stainless steel.

- Optional features and case style variations available: Please consult the Options & Accessories Section for details.
- For correct use and application of all pressure gauges, please refer to: **Pressure Gauge Standard** ASME B40.100.

Specifications

Models		Wetted Parts			
D82B D82LFB	(dry) (liquid filled)	Bronze tube, brass socket Lead-Free (PBF) Meets NSF/ANSI Standards 372 and 61			
D83SS D83LFSS	(dry) (liquid filled)	316 Stainless steel tube & socket			
Dial Sizes	11/2", 2", 21/2", 4"				
Fill	Glycerine, other fills available See Optional Features Section				
Movement	D82: Brass D83: 316 Stainless steel				
Connection	Lower male or center back male, (Lower back male 4" Dial only)				
Case	304 stainless steel, stem-mounted flangeless				
Ring	Crimped 304 stainless steel				
Window	Acrylic				
Pointer	Plain, black finished				
Dial Face	Aluminum, white background with black graduations and markings				
Accuracy	±1.6% Full Scale (1% available as an option)				
Maximum Te	emperature				

Approximate Shipping Weight

150°F (65°C)

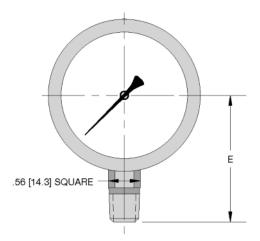
11/2" Dial Size: 0.4 lbs [0.18 kg] 2" Dial Size: 0.4 lbs [0.18 kg] 21/2" Dial Size: 0.5 lbs [0.23 kg] 4" Dial Size: 1.0 lbs [0.45 kg]

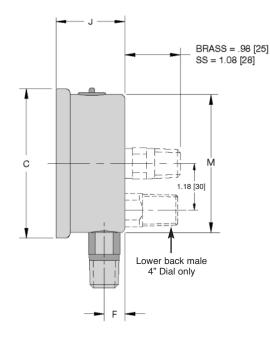
HOW TO ORDER

HOW TO	ORDE	R	Sample Order Number: D82LFB 25 02 L A 110			
Model	Dial Size	Connection Size	Connection Location	Units of Measure	Range Code	
D82LFB	15 11/2	01 1/8 NPT*	L Lower	A psi	See Standard	
D83LFSS	20 2"	02 1/4 NPT**	B Back	D psi/kPa	Ranges	
D82B	25 21/2"	04 1/2 NPT***				
D83SS	40 4"					

- 1/8 NPT connection size not available with 4" dial size.
- 1/4 NPT connection size not available with 11/2" dial size.
- ¹/2 NPT connection size only available with 4" dial size.

Dry or Liquid Filled • Stainless Steel Case





Standard Ranges

ps	i Ranges (A)	D8	32	D83	
Range Code	Specific Range (psi)	Figure Intervals	Minor Divisions	Figure Intervals	Minor Divisions
010	010 30" Hg to 0		0.5	5	0.5
020	30" Hg to 15 psi	10/5	1/0.5	10/5	1/0.5
030	30" Hg to 30 psi	10/5	1/1	10/5	1/1
040	30" Hg to 60 psi	10/10	2/1	10/10	2/1
050	30" Hg to 100 psi	30/20	2/2	30/20	2/2
060	30" Hg to 150 psi	30/30	5/2	30/30	5/2
070	30" Hg to 300 psi	30/50	5/5	30/50	5/5
080	0 to 15 psi	3	0.2	3	0.2
090	0 to 30 psi	5	0.5	5	0.5
100	0 to 60 psi	10	1	10	1
110	0 to 100 psi	10	1	10	1
120	0 to 160 psi	20	2	20	2
130	0 to 200 psi	20	2	20	2
140	0 to 300 psi	50	5	50	5
150	0 to 400 psi	50	5	50	5
160	0 to 600 psi	100	10	100	10
180	0 to 1000 psi	100	20	100	20
190	0 to 1500 psi	300	20	300	20
200	0 to 2000 psi	200	20	200	20
210	0 to 3000 psi	500	50	500	50
220	0 to 5000 psi	1000	100	1000	100

Ranges over 5000 PSI are not available on D82LFB.

230	0 to 10000 psi	N/A	N/A	2000	200
240	0 to 15000 psi	N/A	N/A	3000	200

For dual scale ranges specify the appropriate **Units of Measure: D** (psi/kPa) followed by the corresponding **A** (psi) **Range Code**

Dial Size	С	E	F	J	М
11/2" D82	1.85 [47]	1.50 [38]	0.32 [8]	1.06 [27]	1.61 [41]
11/2" D83	1.85 [47]	1.50 [38]	0.32 [8]	1.06 [27]	1.61 [41]
2" D82	2.28 [58]	1.89 [48]	0.39 [10]	1.14 [29]	2.05 [52]
2" D83	2.28 [58]	2.05 [52]	0.35 [9]	1.18 [30]	2.05 [52]
21/2" D82	2.68 [68]	2.24 [57]	0.39 [10]	1.18 [30]	2.44 [62]
21/2" D83	2.68 [68]	2.32 [59]	0.51 [13]	1.38 [35]	2.44 [62]
4" D82	4.29 [109]	3.07 [78]	0.47 [12]	1.42 [36]	3.90 [99]
4" D83	4.29 [109]	3.94 [100]	0.75 [19]	1.93 [49]	3.94 [100]